

# Okemos Public Schools

# Benchmark Assessment Data

February 27, 2023

# **MICIP**

# (Michigan Integrated Continuous Improvement Process)

**Continuous Improvement** 

Whole Child

**Systems Thinking** 











# **Providing** Engaging, **High-Quality** Learning **Experiences**



### 2022-23 KEY INITIATIVES

Communication & Engagement

Differentiation

Culturally Responsive Positive Behavioral Interventions and Supports (CR-PBIS)

### **OUR GOALS**

## Building & Sustaining Relationships

The diverse identities, abilities and strengths of our school community are reflected in a system representative of, constructed by and responsive to all of our stakeholders.

### Engaging in Best Practices for Teaching and Learning

Data will be analyzed used to reflect on our intentions, evaluate processes and practices, measure our impacts and inform our decisions on a path of continuous improvement.

### Fostering an Inclusive Culture & Climate

Each individual has access to, can meaningfully participate in, and make progress in high-quality learning experiences that result in empowerment and academic success.

## FOCUS AREAS

Equity

Social Emotional Learning Organizational Capacity Instructional Learning

Facilities

### PACK MISSION

Together...educating with excellence, inspiring each learner for life.

4406 N. Okemos Rd. Okemos, MI 48864



www.OkemosK12.net 517-706-5000



## Okemos Public Schools **Equity Plan**

#### PURPOSE

Provide direction for creating learning environments that are safe, healthy, and effective for everyone.

#### **GUIDING PRINCIPLES**

#### DIVERSITY

Our students, families, staff, and community members bring with them diverse and unique identities, abilities, and strengths.

## REFLECTION reflect on our intentions, evaluate our

processed and practices,

and measure our impacts.

COLLABORATION Our system must be representative of, constructed by, and responsive to all members of our community.

#### EQUITY

Each student has access to can meaningfully participate in, and make progress in learning experiences that result in empowerment and academic success.

Everyone has the right to feel safe, happy, affirmed, and encouraged.

#### DATA-DRIVEN

Making continuous progress requires us to **DECISION-MAKING** 

Data from diverse sources will be routinely collected and analyzed. We will use new information to guide our decision-making and inform ways in which we adapt to the needs of our community.

#### AREAS OF FOCUS

#### **AUTHENTIC SELVES & RELATIONSHIPS**

Goal 1: OPS is an inclusive district in which students, staff, families, and community members accept and respect the diverse identities of one

Goal 2: Our relationships are built upon actions that promote and sustain mutual trust and respect.

Goal 3: We utilize effective, consistent, culturally and linguistically responsive, and honest communication strategies to build community and establish collaboration.

### INSTRUCTION/CURRICULUM/ ASSESSMENT

Goal 5: Our district's instructional practices. curriculum, and assessment methods are responsive to and inclusive of diverse perspectives. abilities and cultures

Goal 6: Our students' academic assessment data show that the opportunity gaps between student oups have decreased.

### CULTURALLY RESPONSIVE -SUSTAINING EDUCATION

Goal 4: We have developed a district culture in which students, staff, families, and community members are prepared for an increasingly diverse society & world.

#### POLICIES/PRACTICES/PROCEDURES

Goal 7: OPS has a clear public statement of its values and commitment to diversity, equity, and

Goal 8: OPS policies, practices, and procedures are representative of, constructed by, and responsive to students, staff, families, and community members.



Together...educating with excellence, inspiring each learner for life.

# **Targeted Support Based** on Student Needs, Building on Student Strengths

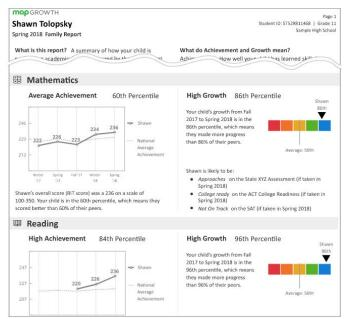


MAP Growth is a computer-adaptive assessment that measures academic growth in reading and math.



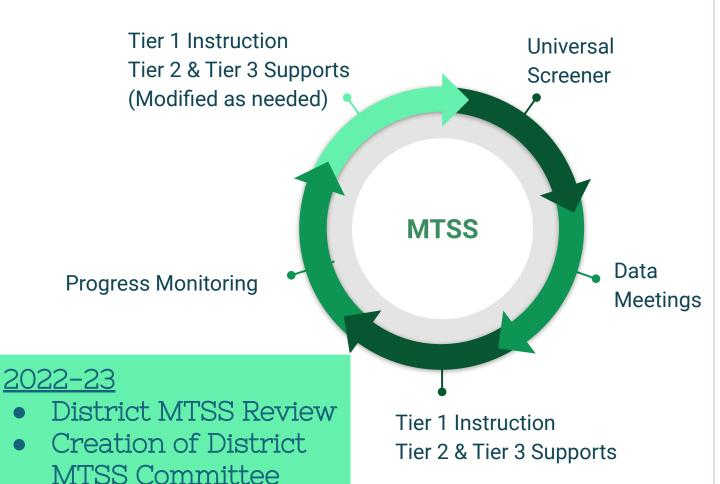
MAP Fluency is a computer-adaptive assessment that provides teachers with immediate objective results, actionable data, and instructional guidance to support individualized reading development for every student.

## Sample Parent Letter



# Strategic Plan Goals

- 3B. Enhance core instructional practices PK-12.
- 3C. Align and enhance supplemental supports PK-12 to meet the needs of each student.
- 4D. Value the individual growth and achievement of each child by redefining success for the whole child, academically and behaviorally.



# **Levels of Data**



# LEVEL 1 Satellite Data



Large grain size.



Illuminate patterns of achievement, equity, and teacher quality and retention.



Point us in a general direction for further investigation.



# LEVEL 2 Map Data



Medium grain size.

•

Help us to identify reading, math, and other student skill gaps (e.g. decoding, fluency, fractions, etc.), or instructional skill gaps for teachers.



Point us in a slightly more focused direction.

# Fall

- MAP Reading Fluency (K, 1)
- MAP Growth Reading (2-8)
- MAP Growth Math (K-8)
- mySAEBRS (2-12)

- Present Benchmark Results
- Set Mid-year & End-of-Year Goals
- Identify Next Steps

# Winter

- MAP Reading Fluency (K, 1)
- MAP Growth Reading (K-8)
- MAP Growth Math (K-8)
- mySAEBRS (2-12)

# **Spring**

- MAP Reading Fluency (K, 1)
- MAP Growth Reading (K-8)
- MAP Growth Math (K-8)
- mySAEBRS (2-12)



- Monitor Mid-year & End-of-Year Goals
- Identify Next Steps



- Monitor Mid-year & End-of-Year Goals
- Identify Next Steps



# **Goal 1- Literacy**

## Mid-Year Goal

75% of K and 1st Grade students will demonstrate **growth** and 80% will demonstrate proficiency as measured by the NWEA Reading Fluency.

75% of 2nd-8th Grade students will demonstrate **growth** and 70% will achieve in the 60th percentile or above as measured by NWEA MAP Growth.

## **End-of-Year Goal**

75% of K & 1st Grade students will demonstrate **expected growth** and 85% will demonstrate proficiency as measured by NWEA Reading Fluency.

75% of 2nd-8th Grade students will demonstrate **expected growth** and 75% will achieve in the 60th percentile or above as measured by NWEA MAP Growth.



# **Literacy Goal Progress**

	Mid-year Goals	Mid-year Data
Kindergarten & 1st grade students will demonstrate growth	75%	N/A
Kindergarten & 1st grade students will demonstrate proficiency	80%	72.5%
2nd-8th grade students that met their expected growth (Goal changed from "made growth")	75%	39%
2nd-8th grade students will achieve in the 60th percentile or above	70%	59%

~Grade **met the mid year goa**l of 80% (K, 1) 70% (2-8)

MAP Reading Fluency					
Support Target					
K	38%	64%			
1st	19%	81%			

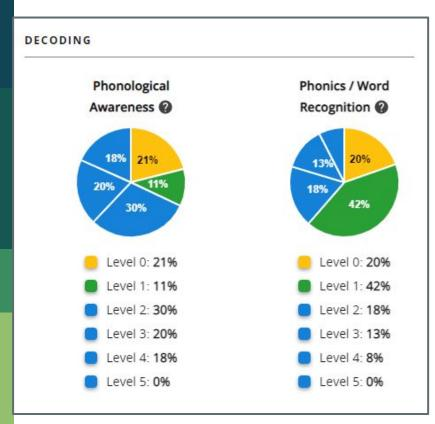


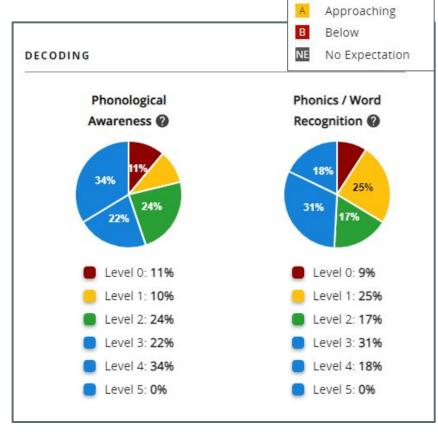
	MAP Growth- Reading						
	%ile <21	%ile 21-40	%ile 41-60	%ile 61-80	%ile >80	Above 61%tile	
K	14%	19%	20%	17%	30%	47%	
1st	16%	14%	16%	22%	31%	53%	
2nd	18%	15%	13%	20%	34%	54%	
3rd	15%	11%	16%	24%	35%	59%	
4th	9%	11%	13%	29%	39%	68%	
5th	11%	12%	21%	26%	30%	56%	
6th	9%	12%	19%	28%	32%	60%	
7th	9%	13%	19%	27%	32%	59%	
8th	14%	14%	18%	30%	25%	55%	

						1
		MAP	Growth- Rea	ding		
	%ile <21	%ile 21-40	%ile 41-60	%ile 61-80	%ile >80	Above 61%tile
<b>Economically Disadvantaged</b>	20%	20%	24%	22%	14%	36%
Non-Economically Disadvantaged	7%	7%	14%	26%	45%	71%
<b>Special Education</b>	41%	19%	18%	12%	11%	23%
Non-Special Education	6%	9%	16%	27%	43%	70%
<b>English Learner</b>	22%	21%	20%	19%	19%	38%
Non-English Learner	8%	9%	16%	26%	41%	67%
Asian American	7%	8%	13%	26%	45%	71%
Black or African American	20%	18%	22%	18%	22%	40%
White	9%	9%	17%	26%	39%	65%
Hispanic or Latino	11%	20%	11%	22%	35%	57%
Two or More Races	15%	14%	17%	28%	26%	54%

- After-school programs for targeted groups
- Orton Gillingham training- fall, winter, & ongoing supports
- LETRS training- ongoing for 2 years K-4
- Title I Elementary Reading Specialist
- Reading Growth Plans (IRIPs)
- Professional Development- Literacy Essentials, differentiation, supporting students with Autism

~Group **met the mid year goa**l of 70%

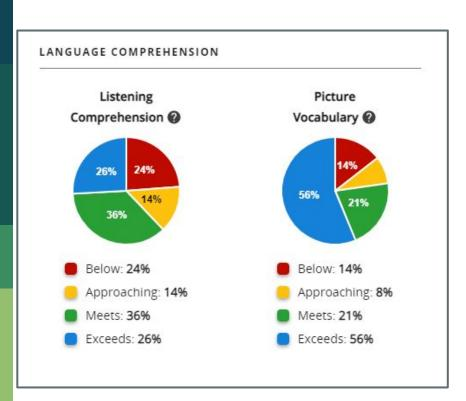


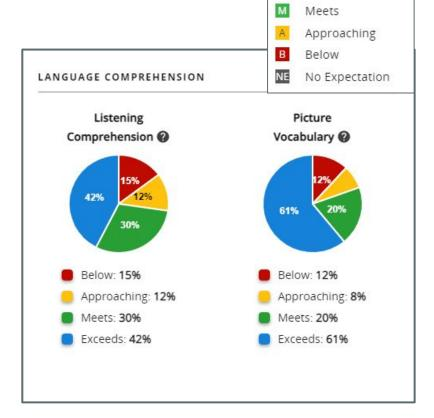


Performance Level Key

E Exceeds

M Meets



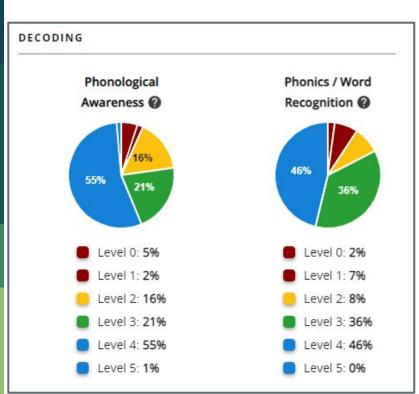


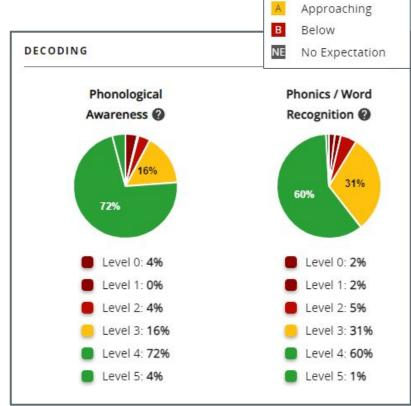
Performance Level Key

Exceeds

FALL Kindergarten

WINTER



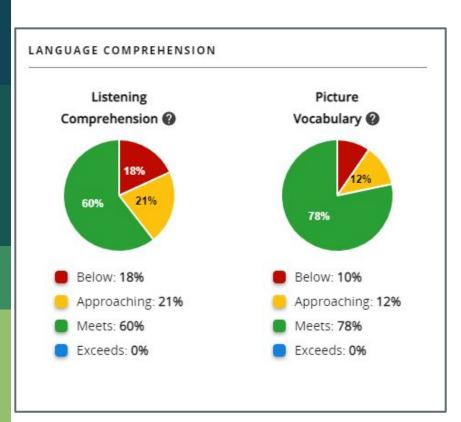


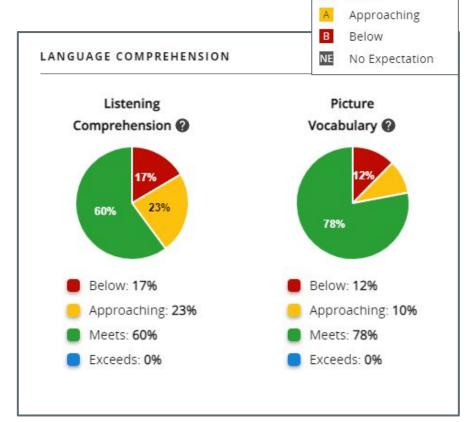
Performance Level Key

E Exceeds

M Meets

FALL 1st Grade WINTER





Performance Level Key

E Exceeds

M Meets

FALL 1st Grade WINTER

- FAME training- ongoing for 3 years K-12
- Instructional coaching model (K-4), (5-12)
- After-school programs for targeted groups
- Orton Gillingham training- fall, winter, & ongoing supports
- LETRS training- ongoing for 2 years K-4
- Title I Elementary Reading Specialist
- Reading Growth Plans (IRIPs)
- Professional Development- Literacy Essentials, differentiation, supporting students with Autism

# **Goal 2- Mathematics**

## Mid-Year Goal

75% of K-8th Grade students will demonstrate **growth** and 70% will achieve in the 60th percentile or above as measured by NWEA MAP Growth.

## **End-of-Year Goal**

75% of K-8th Grade students will demonstrate **expected growth** and 75% will achieve in the 60th percentile or above as measured by NWEA MAP Growth.



# **Math Goal Progress**

	Mid-year Goals	Mid-year Data
K-8th grade students that met their expected growth (Goal changed from "make growth")	75%	39%
K-8th grade students will achieve in the 60th percentile or above	70%	52%

	MAP Growth- Math					
	%ile <21	%ile 21-40	%ile 41-60	%ile 61-80	%ile >80	Above 61%tile
K	14%	9%	17%	24%	37%	61%
1st	10%	15%	18%	31%	26%	57%
2nd	16%	9%	19%	29%	27%	56%
3rd	15%	12%	17%	28%	29%	57%
4th	10%	16%	25%	22%	26%	48%
5th	15%	16%	21%	25%	24%	49%
6th	15%	19%	28%	18%	20%	38%
7th	11%	16%	18%	29%	26%	55%
8th	17%	16%	19%	22%	27%	49%

~Grade **met the mid year goa**l of 70%

		MAP Growth- Math					
	%ile <21	%ile 21-40	%ile 41-60	%ile 61-80	%ile >80	Above 61%tile	
<b>Economically Disadvantaged</b>	32%	22%	22%	15%	9%	24%	
Non-Economically Disadvantaged	9%	12%	20%	28%	31%	59%	
Special Education	47%	18%	14%	12%	8%	20%	
Non-Special Education	10%	14%	21%	27%	29%	56%	
English Learner	22%	15%	20%	23%	19%	42%	
Non-English Learner	22%	15%	20%	23%	19%	42%	
Asian	6%	10%	16%	25%	43%	68%	
Black or African American	39%	20%	17%	17%	7%	24%	
White	8%	13%	22%	27%	31%	58%	
Hispanic or Latino	24%	16%	19%	19%	22%	41%	
Two or More Races	15%	14%	17%	28%	26%	54%	

- After-school programs for targeted groups
- Increasing access to advanced programming
- Updating criteria for school day interventions and supports

~Group **met the mid year goa**l of 70%

- Collaboration with ISD Math Consultant
- FAME training
- Instructional coaching model (K-4), (5-12)
- Professional Development on Differentiation- Math Expressions, CMP3

# Goal 3- Social Emotional Health

## **Mid-Year Goal**

85% of 2-12 students will demonstrate healthy social, emotional, and academic behaviors as measured by mySAEBRS.

## **End-of-Year Goal**

90% of 2-12 students will demonstrate healthy social, emotional, and academic behaviors as measured by mySAEBRS.



# Social Emotional Health Goal Progress

	Mid-year Goals	Mid-year Data
2nd-12th grade students will demonstrate healthy social, emotional, and academic behaviors as measured by mySAEBRS.	85%	86%

- Implementation of CR-PBIS
- Full-time SSAs in each building
- Two Counselors
- District Clinical Social Worker
- After-school programs for targeted groups

~Group **met the mid year goa**l of 85%

SEL 2nd-4th Grades	Fall	Winter	
ALL Students	84%	86%	
Econ. Disadvantaged	73%	75%	
Special Education	64%	67%	
English Learner	84%	90%	<b>—</b>
American Indian or Alaska Native	N/A	N/A	
Asian American	87%	92%	<del>-</del>
Black or African American	85%	63%	
Native Hawaiian or Other Pacific Islander	N/A	N/A	
White	85%	87%	<b>—</b>
Hispanic or Latino	94%	88%	<b>—</b>
Two or More Races	81%	80%	

- Assess & Revise CR-PBIS
- One Counselor
- District Clinical Social Worker
- Wolf Pack
- Increase in Student Clubs

~Group **met the mid year goa**l of 85%

SEL 5th-8th Grades	Fall	Winter	
ALL Students	90%	88%	
Econ. Disadvantaged	85%	79%	
Special Education	72%	75%	
English Learner	95%	84%	
American Indian or Alaska Native	N/A	N/A	
Asian American	94%	93%	•
Black or African American	92%	80%	
Native Hawaiian or Other Pacific Islander	N/A	N/A	
White	88%	87%	4
Hispanic or Latino	85%	89%	•
Two or More Races	90%	84%	

- District Clinical Social Worker
- Special Education Coach/LINKS
- Instructional Coach
- Wolf Pack
- Increase in Student Clubs

~Group **met the mid year goa**l of 85%

SEL 9th-12th Grades	Fall	Winter	
ALL Students	88%	85%	
Econ. Disadvantaged	79%	81%	
Special Education	74%	74%	
English Learner	93%	92%	<b>(</b>
American Indian or Alaska Native	N/A	N/A	
Asian American	91%	86%	<b>—</b>
Black or African American	83%	96%	<b>(</b>
Native Hawaiian or Other Pacific Islander	N/A	N/A	
White	88%	85%	<b>—</b>
Hispanic or Latino	81%	78%	
Two or More Races	84%	86%	<b>—</b>

# **Future Supports**

- Professional Development to support educators in meeting students' needsacademic, behavioral, & emotional (April 20)
- Summer learning opportunities for targeted learning needs
- NWEA for 9th Grade 2023-2024



### 2022-23 KEY INITIATIVES

Communication & Engagement

Differentiation

Culturally Responsive Positive Behavioral Interventions and Supports (CR-PBIS)

### **OUR GOALS**

### Building & Sustaining Relationships

The diverse identities, abilities and strengths of our school community are reflected in a system representative of, constructed by and responsive to all of our stakeholders.

### Engaging in Best Practices for Teaching and Learning

Data will be analyzed used to reflect on our intentions, evaluate processes and practices, measure our impacts and inform our decisions on a path of continuous improvement.

### Fostering an Inclusive Culture & Climate

Each individual has access to, can meaningfully participate in, and make progress in high-quality learning experiences that result in empowerment and academic success.

## **FOCUS AREAS**

Equity

Social Emotional Learning Organizational Capacity Instructional Learning

Facilities

## **PACK MISSION**

Together...educating with excellence, inspiring each learner for life.

4406 N. Okemos Rd. Okemps, MI 48864



www.OkemosK12.net 517-706-5000